

ASSEMBLY INSTRUCTIONS COASTER FINE FURNITURE



Fine Furniture for every stage of life

224034 *Mirror*

ASSEMBLY INSTRUCTIONS



ASSEMBLY TIPS:

- 1. Remove hardware from box and sort by size.
- 2. Please check to see that all hardware and parts are present prior to start of assembly.
- 3. Please follow attached instruction in the same sequence as numbered to assure fast and easy assembly.



WARNING!

- 1. Don't attempt to repair or modify parts that are broken or defective. Please contact the store immediately.
- 2. This product is for home use only and not intended for commercial establishment.





15 MINUTES

PARTS IDENTIFICATION

A MIRROR

DRESSER
*FROM BOX ITEM # 223033

C MIRROR SUPPORT
(PACKED WITH MIRROR)

1PC

2PCS

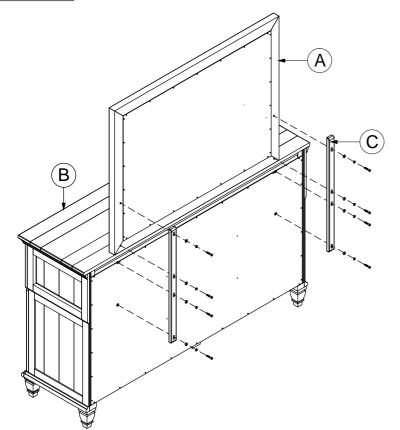
HARDWARE IDENTIFICATION

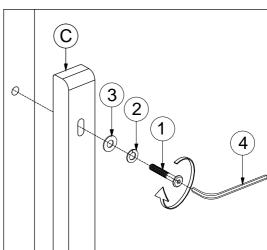
1	BOLT (M6 x 40mm - BLK)	8PCS
2	LOCK WASHER (M6 - BLK)	8PCS
3	FLAT WASHER (M6 - BLK)	8PCS
4	ALLEN WRENCH	1PC

ITEM: **224034 ASSEMBLY INSTRUCTIONS**

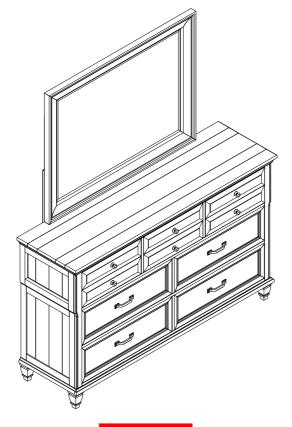
COASTER

STEP 1





STEP 2 COMPLETE



PAGE 3 OF 6

COASTERFURNITURE.COM

ASSEMBLY INSTRUCTIONS



ASSEMBLY TIPS:

- 1. Remove hardware from box and sort by size.
- 2. Please check to see that all hardware and parts are present prior to start of assembly.
- 3. Please follow attached instruction in the same sequence as numbered to assure fast and easy assembly.



WARNING!

- 1. Don't attempt to repair or modify parts that are broken or defective. Please contact the store immediately.
- 2. This product is for home use only and not intended for commercial establishment.





15 MINUTES

PARTS IDENTIFICATION

A	MIRROR	1 PC
D	HANGING BAR	2PCS

HARDWARE IDENTIFICATION

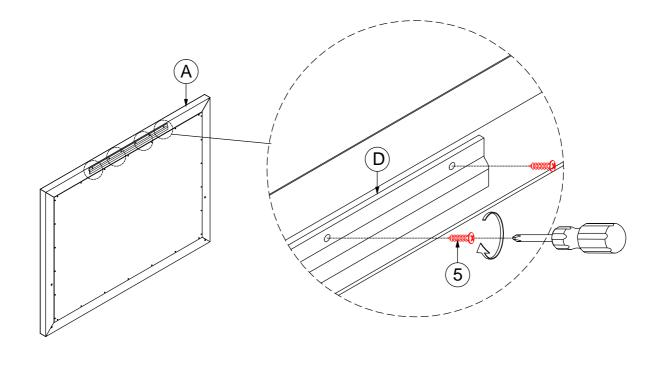
7	PLASTIC ANCHOR	C RADIO	6PCS
6	LONG PAN HEAD SCREW (8 x 2" - SR)	⊕)000000>	6PCS
5	(8 x 5/8" - SR)	⊕)DDDDDD>	6PCS

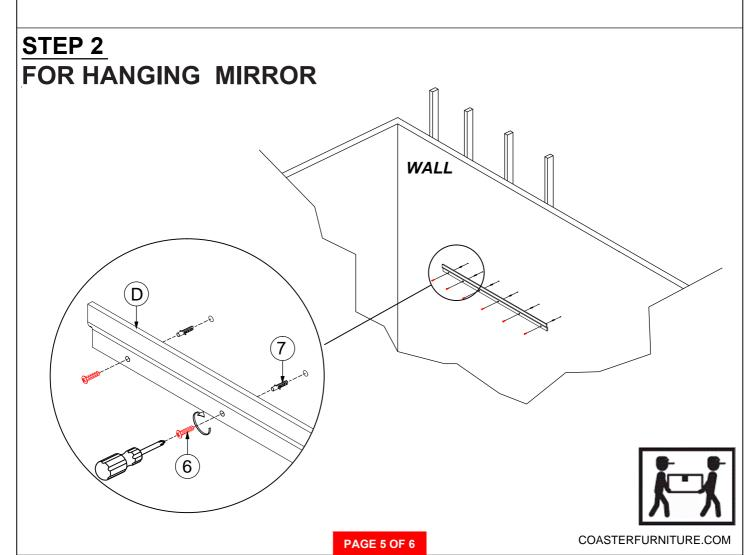
NOTE:

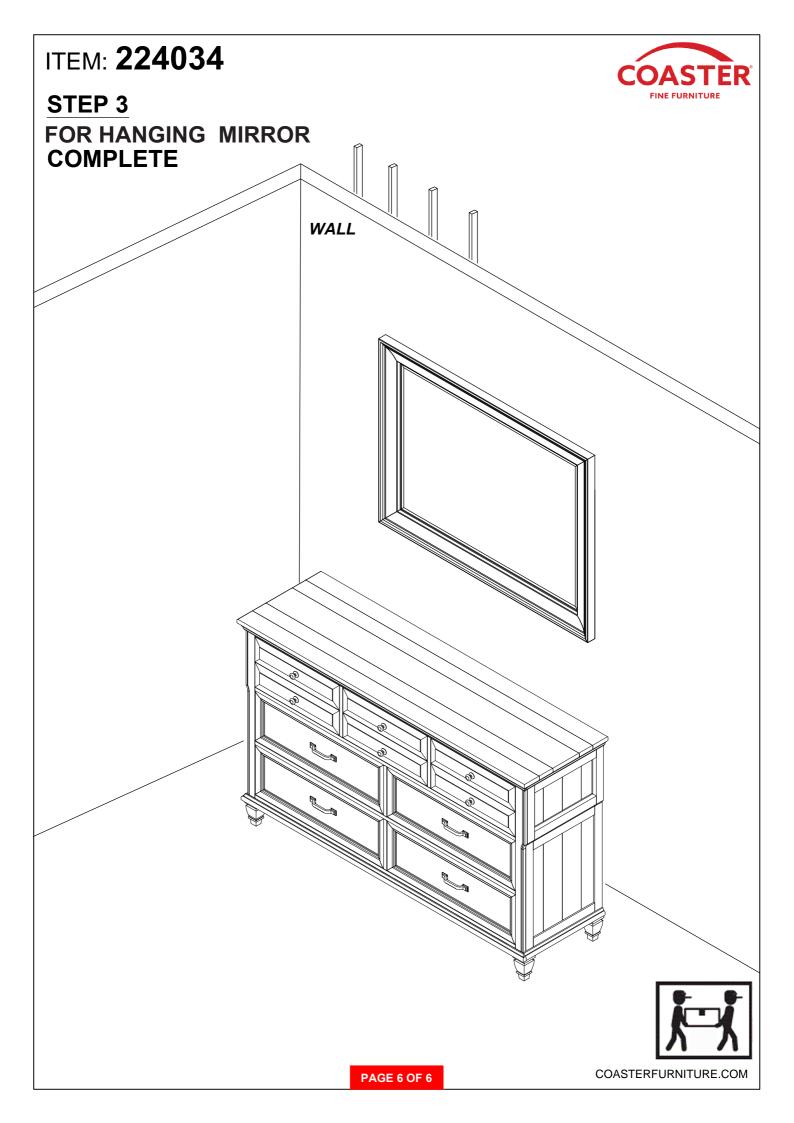
Philips head screw driver is required in the assembly process; however, manufacturer does not provide this item.



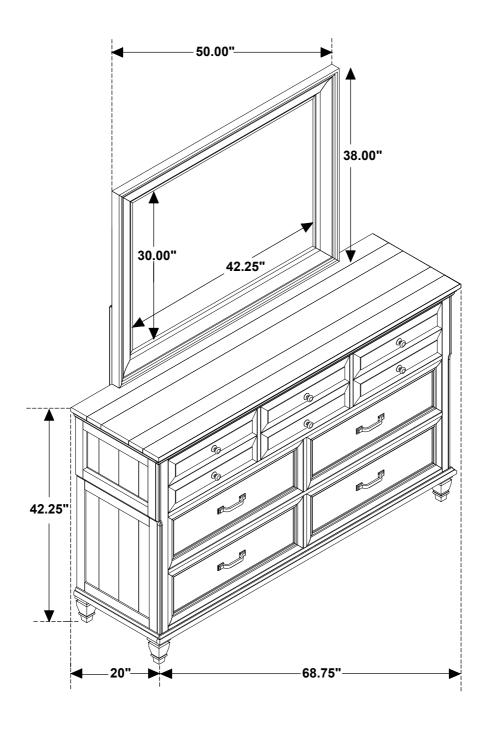
STEP 1 FOR HANGING MIRROR











Note: Dimension tolerance ± 5 %