

ASSEMBLY INSTRUCTIONS COASTER FINE FURNITURE



Fine Furniture for every stage of life



REVISION 0 : 09/17/2018 REVISION 1 : 11/14/2019 REVISION 2 : 12/10/2021

PAGE 1 OF 5

COASTERFURNITURE.COM

ITEM: 300007F(B1&B2)



ASSEMBLY INSTRUCTIONS

ASSEMBLYTIPS:

- 1. Remove hardware from box and sort by size.
- 2. Please check to see that all hardware and parts are present prior to start of assembly.
- 3. Please follow attached instructions in the same sequence as numbered to assure fast & easy assembly.



CV

EV

GV

IV

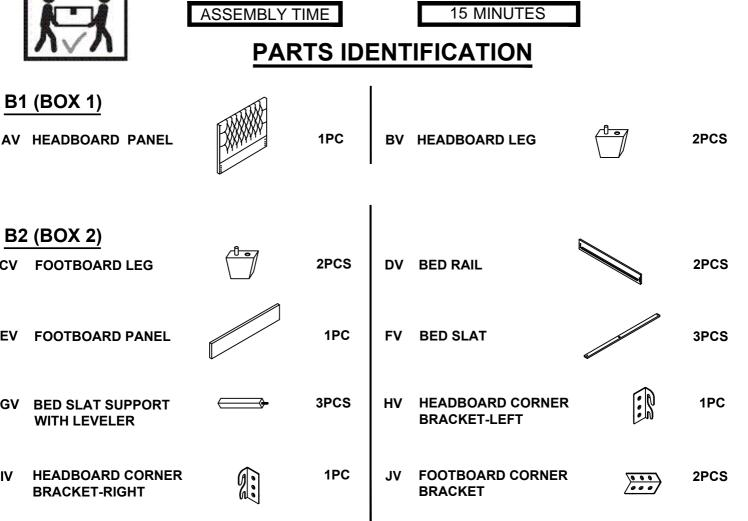
HBV

WARNING!

1. Don't attempt to repair or modify parts that are broken or defective. Please contact the store immediately.

2. This product is for home use only and not intended for commercial establishments.





FBV 300007F(B1) 1PC 300007F(B2) FROM BOX2 FROM BOX1 FOOTBOARD **HEADBOARD** COMPLETE COMPLETE

1PC

ITEM: 300007F(B1&B2)



ASSEMBLY INSTRUCTIONS

ASSEMBLYTIPS:

- 1. Remove hardware from box and sort by size.
- 2. Please check to see that all hardware and parts are present prior to start of assembly.
- 3. Please follow attached instructions in the same sequence as numbered to assure fast & easy assembly.

WARNING!

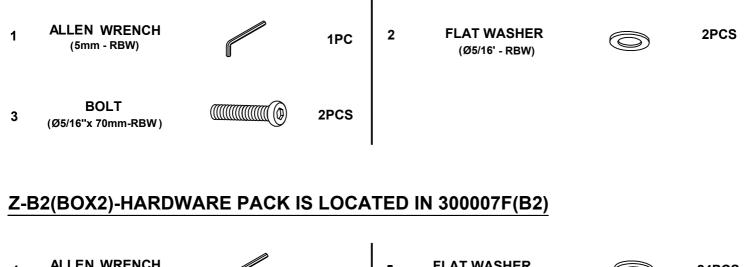


1. Don't attempt to repair or modify parts that are broken or defective. Please contact the store immediately.

2. This product is for home use only and not intended for commercial establishments.

HARDWARE IDENTIFICATION

Z-B1(BOX1)-HARDWARE PACK IS LOCATED IN 300007F(B1)



4	ALLEN WRENCH (5mm - RBW)	1PC	5	FLAT WASHER (Ø5/16'- RBW)	\bigcirc	24PCS
6	LONG BOLT (Ø5/16"x 70mm-RBW)	2PCS	7	FLAT HEAD SCREW (M4 x 30mm - RBW)	 	6PCS
8	SHORT BOLT (Ø5/16''x 25mm-RBW)	22PCS				

NOTE:

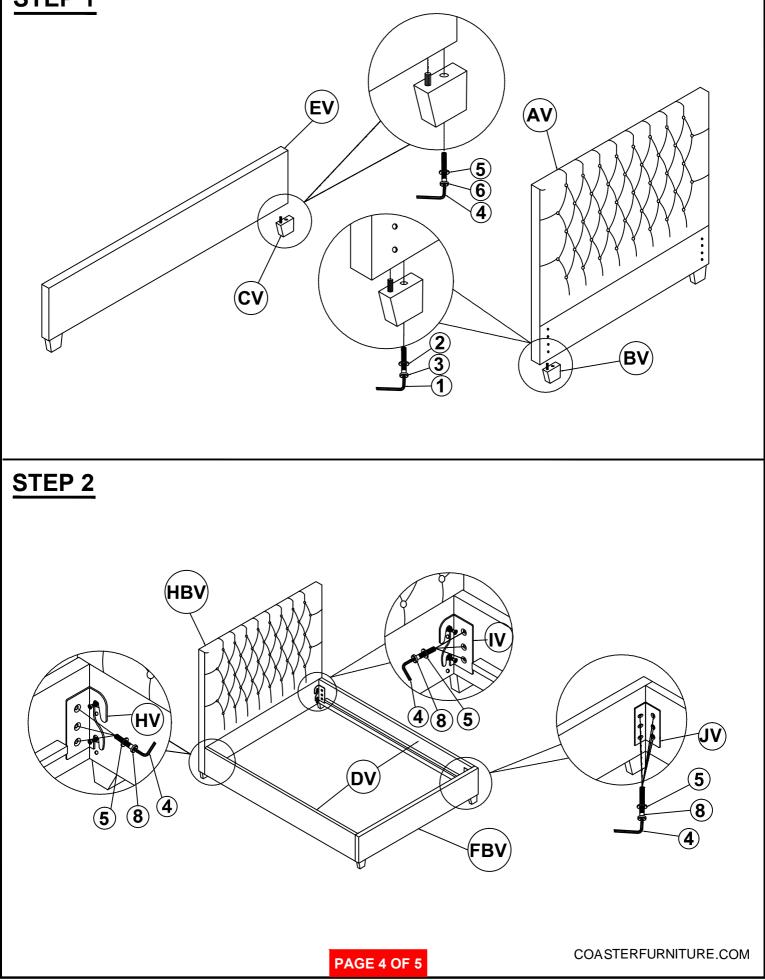
Phillips head screw driver is required in the assembly process; however, manufacturer does not provide this item.

PAGE 3 OF 5





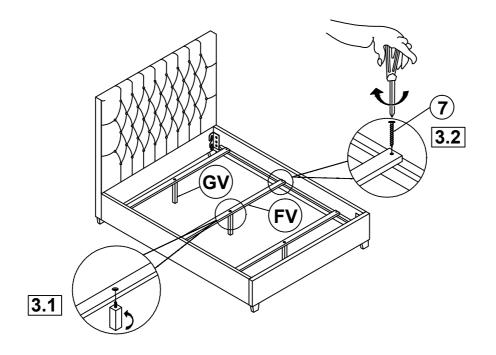
STEP 1



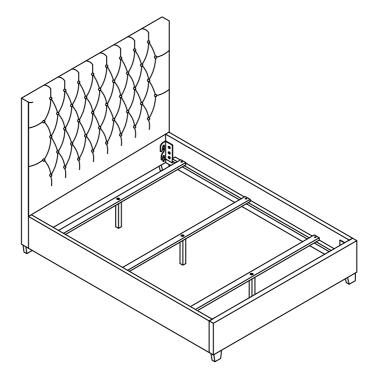
ITEM: 300007F(B1&B2) ASSEMBLY INSTRUCTIONS



STEP 3



STEP 4 COMPLETE





COASTERFURNITURE.COM



